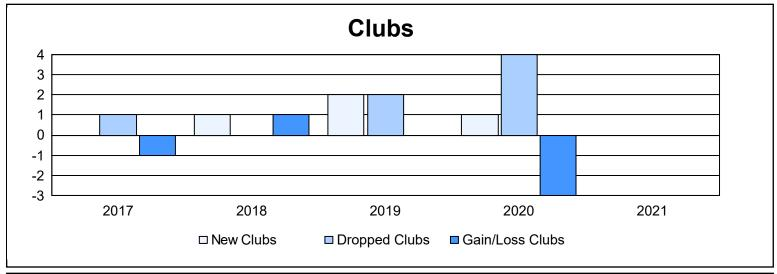
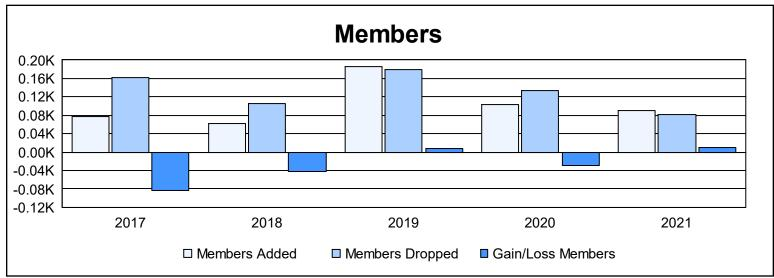
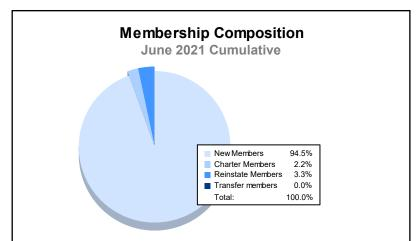
District 51 C

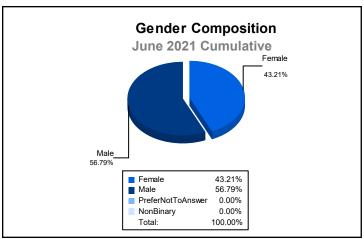
As of June 2021 Cumulative

Year	New Clubs	Dropped Clubs	Gain/ Loss Clubs	New Members	Charter Members	Reinstate Members	Transfer Members	Total Member Added	Total Members Dropped	Gain/ Loss Members
2016-2017	0	1	-1	62	3	10	2	77	161	-84
2017-2018	1	0	1	29	32	2	0	63	106	-43
2018-2019	2	2	0	131	52	2	1	186	179	7
2019-2020	1	4	-3	75	24	1	4	104	134	-30
2020-2021	0	0	0	86	2	3	0	91	81	10
Average	1	1	-1	77	23	4	1	104	132	-28









MBR0065 Page 2 of 2 12/6/2021 2:40:19AM